







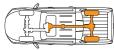




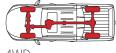


PART-TIME 4 WHEEL DRIVE

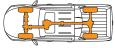
Part-time four-wheel drive allows the driver to choose when to activate the system, depending on changing conditions on or off the road. Operational safety and efficiency are therefore superior to that of a full-time 4WD system.



2WD High-speed range

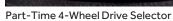


4WD Low-speed range



4WD High-speed range







Hill Descent Control (HDC)



Hill Start Assist (HSA)



BALANCED DRIVE & STABILITY

A new quad frame design chassis built with ultra-high tensile strength steel, that isolates road shock when driving over rugged terrain or speed bumps, ensuring optimal stability. This ultra strong frame along with the new five link suspension also allows for smooth ride when the road surface gets rough.



UNCOMPROMISING SAFETY

The new Musso features uncompromising safety that protects passengers from all angles. Combined with a highly strengthened chassis and integrated 'crash zones' at the front and rear which is designed to absorb force in the event of frontal collision.



ACCOMODATING YOUR EVERYDAY LIFE



The new Musso comes with an upgraded Euro 6 2.2 litre turbodiesel power plant, with an all new turbocharger for increased power & efficiency. Enjoy improved fuel economy and easy driving dynamics with smooth Aisin 6-speed automatic transmission.

Whether you have a taste for adventure or looking for a reliable workhorse and everyday commute, with the new Musso you can enjoy the best of both worlds.

E-XDI 220 DIESEL ENGINE

202 Max Power hp / 3,800rpm

Max Torque Nm / 1,600~2,600rpm





STANDARD EQUIPMENT



LCD Cluster with 3.5" trip computer



Tilt & Telescopic Steering Wheel





A-Pillar Grab Handles



Tyre Pressure Monitoring System (TPMS)



Climate controlled air-conditioning



2nd row air vent



Soft closing ease-of-use tailgate



C-type USB slots



2nd row central armrest with cup holder

COLOUR OPTIONS



New Sandstone Beige (EBK)



Grand White (WAA)



Amazonia Green (GAM)



Marble Grey (ACM)



Indian Red (RAJ)





Space Black (LAK)

KGM MUSSO SPORTS DOUBLE CAB



ENGINE

Engine Model Code	D22DTR
Displacement (cc)	2157
Engine Type	2.2 litre, 4-Cylinder E-XDI Turbo Diesel
Bore x Stroke (mm)	86.2 X 92.4
CO2 Emissions	237g/100km
Fuel Consumption	8.77l/100km (combined)

CHASSIS & TRANSMISSION

Transmission	6-Speed Automatic - Sequential Shift
Drive Type	Part-Time 4-Wheel Drive (2H, 4H, 4L)
Max Power	149Kw(202hp)
Max Torque	441Nm (1,600-2,600rpm)
VES Banding	Band C

EXTERIOR DETAILS

Measurement		Suspension, Brakes & Wheels	
Wheelbase	3100mm	Suspension (Front)	Double W
Exterior Dimensions L W H	5095mm x 1950mm x 1840mm	Suspension (Rear)	Five
Truckbed Dimensions L W D	1300mm x 570mm x 1570mm	Brakes (Front)	Ve
Fuel Tank Capacity	75 Liters	Brakes (Rear)	
		Tyre Size	

Suspension (Front)	Double Wishbone & Coil Springs
Suspension (Rear)	Five link suspension
Brakes (Front)	Ventilated Discs
Brakes (Rear)	Solid Discs
Tyre Size	235/70R17

STANDARD FEATURES

Exterior	
Halogen Head Lights	②
Halogen Fog Lights	Ø
Roof Rails	Ø
Power Folding side mirrors with indicators	Ø
Soft-Closing Tailgate	Ø

Interior Comfort & Convenience	
•	
Ø	
Ø	
Ø	
⊘	
Ø	
Ø	
Ø	

Infotainment System	
C-type USB Charging Slots	•
3.5" Mono-LCD Display	Ø
Radio with 4 Stereo Speaker	Ø

Safety System	
Driver Airbag	Ø
Rear Seat Isofix Mountings	Ø
Tyre Pressure Monitoring System (TPMS)	Ø
4-point Cargo Restraint	Ø
Warning Triangle	⊘
Anti Brake-Locking System (ABS)	⊘
Emergency Stop Signal	Ø
Active Roll-over Protection	⊘
Reverse Parking Sensors	Ø

Drive System	
Electronic Stability Control	•
Hill Start Assist	Ø
Hill Descent Control	•
Part time 4-Wheel Drive System (2H,4L,4H modes)	•





